Short Term Rental Accommodation Planning Proposal

Independent Planning Commission Short Term Rental Accommodation Public Hearing 21 February 2023





Jingi Walla Acknowledgement of Country



-

2

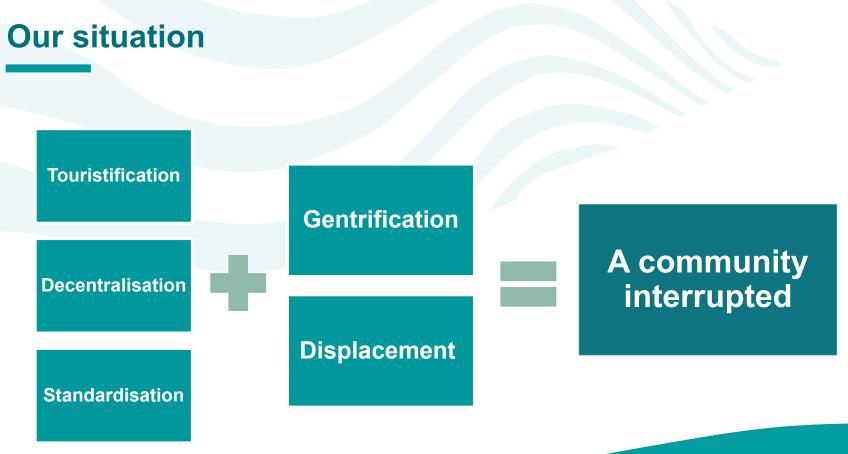
A



Population – 36,000 Dwellings -16,919Dwellings unoccupied or visitor occupied - 24% (compared to NSW at 13.6%) Biggest employer – Health Care & Social Assistance - 2,492 jobs Median household income - \$1,602/wk (compared to NSW at \$1,829) Median rent - \$520/wk (compared to NSW at \$420/wk) Community Housing – 70 Social Housing – 200

Rough Sleepers - 221 (compared to City Sydney at 225)







Our Perfect Storm

Politics and activism

BYRON

- Celebrity presence and Instagram
- Sea tree re changers
- COVID pandemic and 2022 flood •

EARL BAY

events


Lifts development ban Regional tourism growth sees rise in Airbnb listings, but it's leaving renting families high and dry

Hollywood stars hunker down in Australia's Byron Bay, where

CLOSED FRI 11TH

DUE TO FLOOD DAMAGE

BYRON SHIRE COUNCIL



What you don't





221 Rough Sleepers, Sydney has 225



"I decided to go the lone ranger and fend for myself," Roger said.

"It's a really good life, I play a bit of music and do various other things to entertain myself."



Women over 50 at risk of homelessness

"Sharing the lives of an eclectic group of women throughout Australia, the documentary shines a light on a devastating reality - women over 50 being the fastest growing cohort experiencing homelessness in Australia"

(Undercover, The Backlot Films)

"I'm not homeless. I've got a home – it's Byron. I just don't have a house."

Anonymous, Community Breakfast, Byron Bay





Key worker housing

Healthcare and Social Assistance is the Shire's largest employer providing 2,492 jobs and is the Shire's most productive industry

Research by the AHURI shows that workers in the Health Care and Social Assistance sector benefit from having an acceptable stock of housing option close to places of work:

'Unlike many professional level jobs, key worker jobs require physical presence. Their work cannot be performed remotely. Therefore, they do not have the option of compensating for long commute times by periodically working from home'

Top 10 Employing Industries:

| | No. | Industry | | |
|---|-----|--|--|--|
| j | 1. | Healthcare & Social Assistance | | |
| Ī | 2. | Accommodation and Food Service | | |
| | 3. | Tourism and Hospitality* | | |
| | 4. | Retail Trade | | |
| | 5. | Education and Training | | |
| | 6. | Construction | | |
| | 7. | Professional, Scientific and Technical Services | | |
| | 8. | Manufacturing | | |
| | 9. | Administrative and Support Services | | |
| | 10. | Other Services Repair and Maintenance Personal and Other Services Private Households Employing Staff and Undifferentiated Goods | | |

* Comprises data from many different standard industries



Businesses can't attract or retain staff when there is no place to live

18% of businesses did not have sufficient staff in April 2022

"We've got staff who've been pushed out of their current accommodation and are living in vans or on couches, trying to make do"

(Michael Skinner, Elements of Byron Resort)

www.byron.nsw.gov.au

"In our region the global issue of staff and skill shortages has been amplified with lockdowns, lack of affordable housing for workers, and the impacts of the floods"

(Let's Talk: Staff Shortage Solutions — Byron Magazine)



Sources: Byron Shire Survey for Flood Impacts Businesses ; Let's Talk: Staff Shortage Solutions — Byron Magazine; https://www.goodfood.com.au/eat-out/news/byrons-affordable-housing-crisis-hits-the-hospitality-industry-20210520-h1vyf0

11

Available rents exceed more than 30% of household income

Housing Stress is defined as paying more than 30% of your income on rent

To avoid housing stress, a household earning the median income of \$1,602/wk, needs to spend no more than \$480/wk on rent

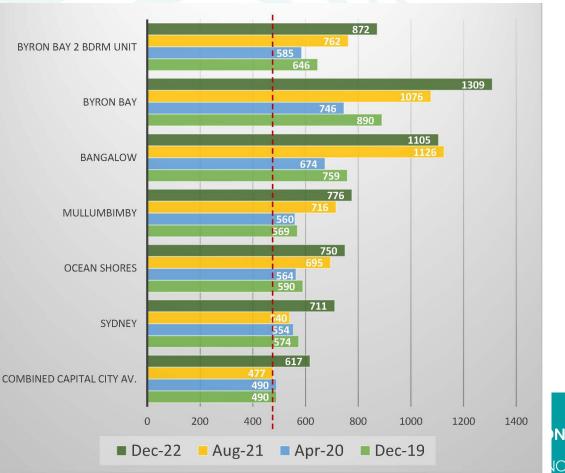
---- 30% of median Byron LGA weekly household income (\$1,602) = \$480

Census 2021

Covid lock down & Easter Holiday

(combined rental data for all dwelling types except for Byron Bay 2 Bed units)

Source: SQM Research



Housing Stress higher than NSW and Australia

Rental housing stress is far higher than for NSW and Australia due to high cost of rent and lower than average local incomes

| Percent of renter households | Byron | NSW | Australia |
|---------------------------------|-------|-------|-----------|
| Households not in stress | 38.8% | 56.1% | 58.7% |
| Households in stress | 50.2% | 35.5% | 32.2% |



Sources: Byron Shire Affordable Housing Contribution Scheme (AHCS), Judith Stubbs; <u>STR-Baseline-Report-June-</u> 2022 FINAL-combined-files.pdf (sheltertas.org.au); Policy name (anglicare.asn.au); Affordable-housingcontribution-scheme-adopted-by-Council-11-August-2022-26.2020.2.1.pdf; ABS Census 2021

Housing - its not about supply, its how its being used

- 26% of dwellings are used for long-term rentals
- 1.5% of these are in a secure long term rental, such as a Community Housing Provider
- Bonds held by the Rental Bond Authority have remained relatively stable since 2017
- Importantly, housing supply has increased by 3,356 (between 2006 to 2021)
- But this appears to be having limited impact on the supply and availability of long-term rentals
- Indicates other factors such as increased STRA usage and or private holiday homes etc may be adversely affecting supply

Average bond holdings by year:

| Year | Avg. Bonds Held |
|------|-----------------|
| 2017 | 2959.5 |
| 2018 | 2905.8 |
| 2019 | 3015.8 |
| 2020 | 3190.3 |
| 2021 | 3210.5 |
| 2022 | 3060.3 |



Sources: <u>https://public.tableau.com/app/profile/facs.statistics/viz/Rentandsales_15565127794310/Rent;</u> Housing tenure | Byron Shire | Community profile (id.com.au)

Housing availability - approached on many fronts

- Changes to STRA day cap is one of Council's many strategies
- First regional Council to have an Affordable Housing Contribution Scheme
- Amendments to LEP & DCP controls to enable more affordable housing
- Projects to deliver housing:
 - Secondary Dwellings, fee waiver
 - Council land: 57 Station Street (Landcom); 80 Station Street (sold to Community Housing Provider)
 - Mullum Hospital
 - Fletcher Street Cottage
 - Longer term affordable housing opportunities TAHE MOU
 - Byron Shire Residential Strategy

| 2009 | Affordable Housing Options Paper, Dr Judith Stubbs |
|--------------|---|
| 2012 | EOI Caravan Park and Manufactured Home Estates |
| 2017 | Housing Summit |
| | EOI Affordable Housing on Private Lands |
| 2018 | Byron Housing Roundtable |
| 2019 | Alternative Housing Models Research, Echelon |
| 2020 | Affordable Housing Contribution Policy and Procedure |
| | Submission on the proposed new Housing Diversity SEPP |
| | Duran Ohim Desidential Ohimbers |
| | Byron Shire Residential Strategy |
| 2021 | Submission to the Regional Housing Taskforce |
| 2021 | |
| 2021 2022 | Submission to the Regional Housing Taskforce |
| | Submission to the Regional Housing Taskforce Land Trust for Affordable Housing in progress |

COUNCI



From 'Home Sharing' to 'Home Hotels'

- 14% to 23% of dwellings are used for short-term rental
- STRA has reduced due to Covid pandemic, but still comprises a significant portion of total dwellings
- Byron Shire attractive regional coastal town, to live / work and holiday
- STRA impact greater on a regional town with high tourism appeal and on a lower residential dwelling base compared to cities
- High demand for STRA in coastal towns any new housing will likely be consumed by the STRA sector

| Source | Total listings | % Dwelling stock* |
|-------------------------------|----------------|----------------------|
| DPE STRA register | 2389 | 14% |
| Inside Airbnb | 3129 | 18.5% |
| AirDNA (includes Stayz) | 3923 | 23% |

*16,919 dwellings https://profile.id.com.au/byron/dwellings



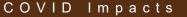
Tourist Economy – it won't be wiped out

- Tourism & Hospitality sector is our third largest employer providing 1,974 jobs
- 2020/21, the total tourism sales was \$249.8m, the total value added was \$156.7 million
- STRA is only one part of the Tourism & Hospitality sector
- 2,389 to 3,923 dwellings are used for STRA
- Changes affect non-hosted STRA approx.55% of the total STRA properties (1,314 to 2,158)
- Of these some will benefit with no cap ie.365 days
- Some will be capped to 90 days

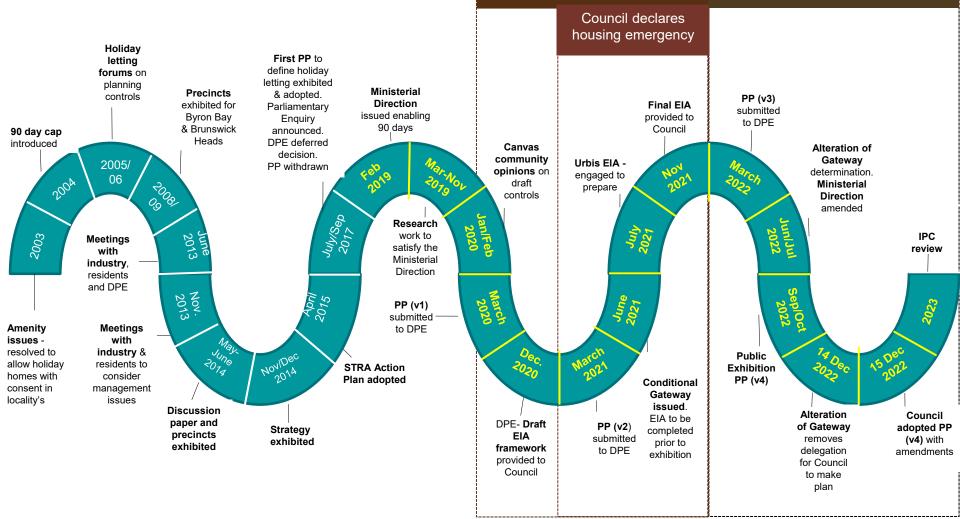
Any STRA changes will be offset by new approved tourist and visitor accommodation in our towns and hinterland:

- 176 tourist and visitor accommodation rooms recently approved
- 130 facilities/cabins in hinterland areas approved
- Several DAs approved in Byron Bay town centre which will have ability to STRA 365 days
- Still more tourist and visitor accommodation in the Byron Town centre and Brunswick Heads in the pipeline





Impact of two floods



What we need

- Commission to support our Planning Proposal (PP) let us trial the changes through a monitoring and review program
- Mechanism to exclude new housing from being used for non-hosted STRA purposes
- Portion of all new housing to be affordable housing in perpetuity (AHCS)
- STRA registration scheme that council administers locally with a fee regime to fund administration, auditing and enforcement
- Review of the rating system for STRA properties or a tourist levy
- Requirement to apply for 'change of use' for non-hosted STRA
- Agree on baseline data and share data between industries and government to allow real time monitoring to inform future reviews of our PP





Thank you

-

1